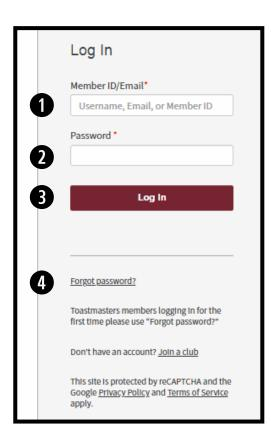


1. Go to toastmasters.org and click on Login





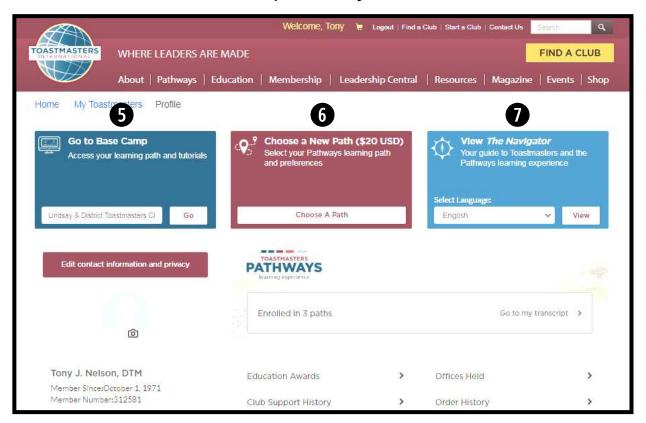
- Enter Username, Email which you gave Toastmasters or your Member ID
- Enter your Password and then, click the Log In button

If you have forgotten your Password or do not have one, click **4** Forgot Password

2. After you are logged in, it will say **Welcome (your name)**. Go to your **Toastmaster's Profile** by clicking on your name.

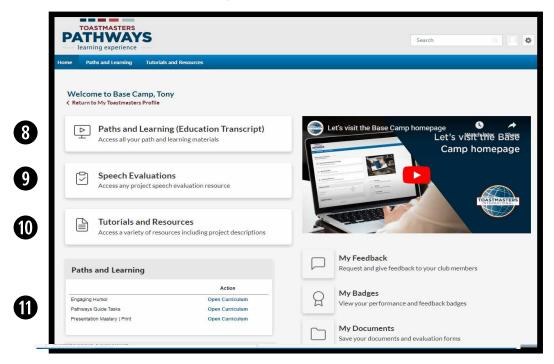


Welcome to your Toastmasters International **Profile** which includes information about your Educational Awards, Offices Held, Membership History, etc.



- Go To Base Camp to access your Learning Paths
 If you are a member of more than one Club,
 you will need to select your Club. Click Go button.
- **Choose an additional Path** for yourself or another member.
- View The Navigator which is a guide to to Toastmasters and the Pathways Learning Experience
- 3. In the **Go To Base Camp** information block, select your Club, if more than one, and click the **Go** button.

Welcome to Pathways Base Camp.



- Click **Paths and Learning** to go to your Paths and Learning materials. See the **Base Camp: Paths and Learning Reference Guide**.
- Olick Speech Evaluations to access and download project speech evaluations. See the Base Camp: Speech Evaluations Reference Guide.
- Clicking Tutorials and Resources will allow you to access Online Class, Curriculum, Material and Video resources including project descriptions to help you. See the Base Camp: Tutorials and Resources Reference Guide.
- Paths and Learning lists the current Path(s) you are working on. Click any listed path to go there.